


- Tribal Forestry-



# Increasingly Important yet Underappreciated




# **Quick Stats:**

- 18 million acres
- > 2 million acres added since 1991
- 6 million acres timberland
- **550-600 MMBF/year timber harvest**
- 15 tribes with processing capacity
- 19 tribes pursuing bioenergy projects
- Enduring management for sustainability of...

# Cultural, Environmental, & Economic Values









# Wood is an historically important Native resource



Skokomish, Quinault, Tulalip, & Makah; WA

# Tribal forests are managed today with significantly less funding than their Federal neighbors



Mescalero

Mescalero Apache, NM



# Harvested logs create jobs for Tribal members and support important regional process infrastructure





## **Tribal Stewardship provides ecosystem services**

- Clean Air & Water
- Species Habitats
- Carbon Storage
- And more...
- A Sense of Who We Are



# When markets are poor Tribal Enterprises are the first to suffer



\* 2008 Forecast

# Softwood lumber prices for US West Coast (DF), the US South (SYP), and Interior BC (SPF)



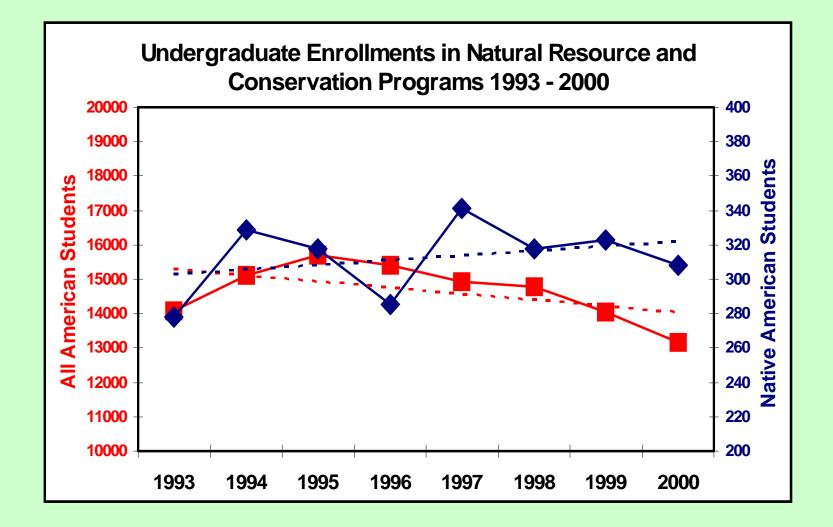
**Timber Trends** 

# New Opportunities & Recommendations to Value and Support Tribal Forestry

- Tribal Education Programs
- Native Self-Certification
- Sustainable Stewardship Partnerships



## **Education**



Source: Sharik and Earley. 2004. Utah State University. Food and Agriculture Education Information System (FAEIS). 2005



### Salish Elder, Louis Adams, with '07 & '08 SKC grads (BS Forestry) Educational Achievement worthy of respect and SAF accreditation




## Certification

Native American Forest Products originate from a uniquely mature commitment to sustainability that should not require costly outside certification.



## Partnerships for Sustainability: Stewardship Contracts



# **Management for Forest Health**

Before

After





"Tribal lands demonstrate creative approaches in meeting forest health strategies. Tribal management procedures include tribal community consensus and a focus on both biological and economic goals."

- A Desirable Forest Health Program for WA Forests



#### **Mescalero Apache**

#### **Lincoln National Forest**

### **Tribal Stewardship Contracts should be encouraged**

## Partnerships for Sustainability: Conservation Purchases

Largest Tribal Timberland Owners								
Reservations	Total Trust Acres (000 Acres)	Total Forest Acres (000 Acres)	Milling Facilites	Resource Education	BIA/Tribal Mgmt.			
Navajo	17,170	5,312	Recently Closed		1900's			
San Carlos Apache	1,822	841	Yes		1920's			
White Mtn. Apache	1,684	1,370	Yes	Community College at White River	1920's			
Yakama	1,133	516	Yes	Heritage college	1920's			
Colville	1,064	822	Yes		1920's			
Jicarilla Apache	916	651	In Development	SW Indian Polytech Institute (SIPI)	1920's			
Red Lake	807	440	Yes		1900's			
Flathead	789	459	Yes	Salish Kootenai College	1910's			
Warm Springs	644	440	Yes	Central OR Community College	1920's			
Mescalero Apache	461	411	Yes	SW Indian Polytech Institute (SIPI)	1920's			
Northern Cheyenne	442	155	Recently Closed		1920's			
Menominee	235	220	Yes	College of the Menominee	1900's			
Quinault	183	174	No		1900's			

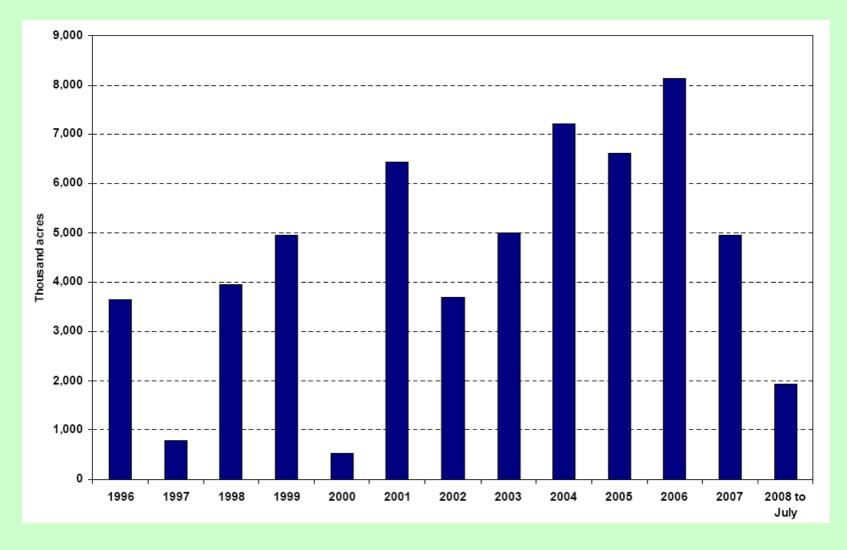
# **Conservation Partnerships**

Largest Private Timberland Owners/Managers								
Company	2007 Forest Acres (000 Acres)	2008 Forest Acres (000 Acres)	Organization Type	Milling Facilites	Established			
Plum Creek	8,406	8,200	REIT	Yes	1999			
Weyerhaeuser	6,800	6,400	FP-Company	Yes	1900			
Hancock (HTRG)	3,315	2,400	TIMO	No	1985			
Forest Investment Assoc.	2,738	1,900	TIMO	No	1986			
Wagner Forest Mgmt	2,500	2,000	TIMO	No	1955			
Resource Mgmt Services	2,479	2,600	TIMO	No	1950			
Forestland Group	2,704	2,104	TIMO	No	1995			
Forest Capital Partners	2,500	2,100	TIMO	No	2000			
Temple Inland	2,061	0	FP-Company	Yes	1983			
Rayonier	2,200	2,200	REIT	Yes	2004			
Sierra Pacific	1,700	1,721	Family	Yes	1951			
Potlatch	1,700	1,700	REIT	Yes	2006			
Global Forest Partners	1,400	1,400	TIMO	No	2003			

#### ~ 6 MM Acres Less in 2008

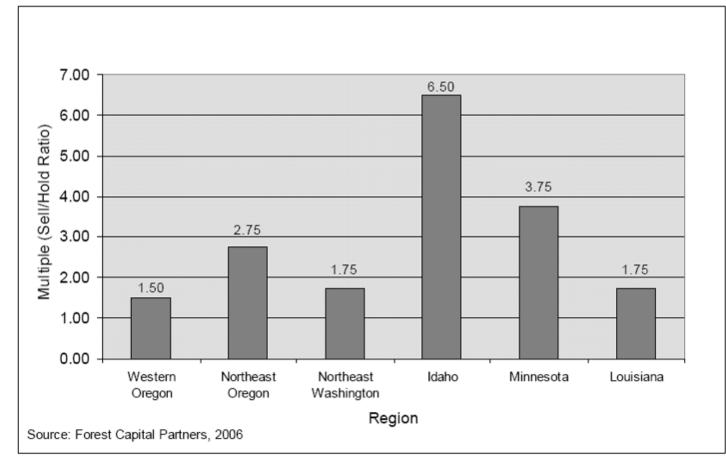
Sources: Clutter, Warnell School of Forestry; Haley & Tolbert, Forest Landowners Association

## **Annual Area of US Timberland Transactions**



Ţ

### Ratio of Forest "Sell" Verses "Hold" Values Throughout Forest Capital Partner's Areas of Operation



Landowners face strong incentives driving sales, fragmentation, and potentially deforestation. Average sell values range from 150% to 650% of hold values.

## **Outlook for Timberlands**

- Declining returns
- Marketplace has digested a lot of transactions
- Demand for forest products has been flat since 1982
- Some financial investors are exiting
- TIMO cash flows can be unstable
- TIMO funds are approaching maturity (7-15 year average land tenure)
- Enough buyers?
- Off Shore




Victor Haley & Greg Tolbert

Forest Landowners Association 2008 National Conference

#### And...

- •US Market Problems Worsen
- Less Liquidity Values Low/Finance Tight
- Greater Urgency for Cash Flow from Harvest
- Pressure from Wall Street to "Unlock Value"
- Declining Public & NGO Funding for Conservation

### **Result: Forestlands at risk!**





A New Approach:

- Matching Funds for Tribal Land Purchases
  - Reduce Costs of Conservation
  - Ensure Sustainability
  - Help Struggling Tribal Enterprises

Political and economic uncertainties create questions about the future of Public and Private forestry



Indian Nations are a dedicated but underappreciated anchor for sustainability.

Broader recognition and support could provide many public benefits.

### Forest Policy may be guided from afar, but... Stewardship comes only from those that live on the land.



## **Thank You**